## PRODUCT SPECIFICATIONS CDVR33 and CDVT33 Direct Vent



## **GLASS VIEWING AREA**

26 15/16" W x 17 15/16" H (484 Square Inches)

## TECHNICAL INFORMATION

Max. Btu Input: 18,000 BTU/HR

Ignition System: Standing Pilot or Electronic

Gas Type: Natural or LP

Flue Type: Simpson Dura-Vent, Selkirk Metalbestos, MetalFab

Termination: Rear or Top Vent

Clearance to Flue for Interior: 3" Top 1" Bottom and Sides

Clearance to Flue for Outside Wall: 1" Clearance to Fireplace: Zero Clearance

**CSA Design Certified** 

## FIELD INSTALLED ACCESSORIES

Louvers: Polished Brass, Pewter Curved Trim: Brass, Pewter, Black Medium Trim Kit: Brass, Pewter, Black

Variable Thermostat Controlled Forced Air Blower (135 cfm) – BLOT

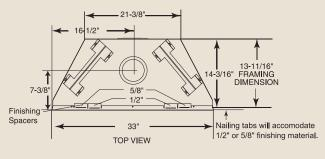
Cottage Clay firebrick (FBCD33CC) Natural Gas Conversion Kit (CDV33CKN) LP Gas Conversion Kit (CDV33CKP)

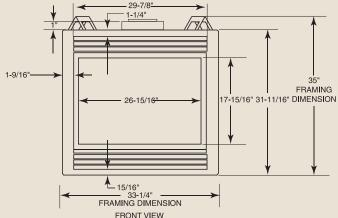
Ambient Technologies<sup>™</sup> Remote Controls and Thermostats

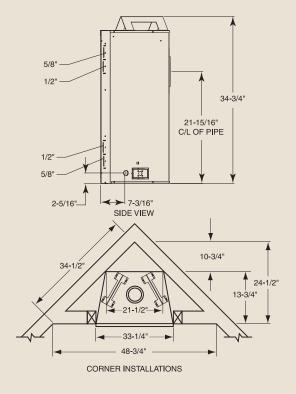
Wood Cabinet Surrounds

Designer Facings

Current BDV300 trim and facing accessories will fit this unit.





















A Brand of Monessen Hearth Systems Co. 149 Cleveland Drive, Paris, Kentucky 40361

www.monessenhearth.com

